Local Snapshot

Pacific County Positive Cases: 3188
New Cases since January 19: 235

Pacific County Cases over 14 Days: 551
Pacific County Hospitalizations to Date: 143

New Hospitalizations this week: 6

Pacific County Deaths: 43

New Pacific County Deaths this week: 1

Case rate per 100k/14 days: 3114

Information from PCHHS as of 2:26 p.m. 1/26/2022

The Pacific County Emergency Operations Center is Open Monday - Friday, 8:00am - 4:00pm Please give us a call with any COVID-19 related questions or concerns.

North County: (360) 875-9407 / South County: (360) 642-9407.

If you are experiencing a medical, or, other type of emergency, please contact 9-1-1 immediately. If no one is available to take your call during regular business hours please leave a message and someone will get back to you within 3 business days.

From Director Lindstrom

COVID-19 case numbers have surged in Pacific County in recent weeks, driven by the highly contagious omicron variant. While case, hospitalization and death rates increased among those who are fully vaccinated, partially vaccinated and unvaccinated, data shows that rates continue to be several times higher among those who are unvaccinated.

Data from the past month show:

*For age 12-34, those who are unvaccinated are 2 times more likely to get COVID-19 and 5 times more likely to be hospitalized compared with those who are fully vaccinated.

*For age 35-64, those who are unvaccinated are 3 times more likely to get COVID-19 compared with fully vaccinated 35-64 year-olds and 7 times more likely to be hospitalized.

*For age 65+, those who are unvaccinated are 4 times more likely to get COVID-19, 7 times more likely to be hospitalized, and 11 times more likely to die from COVID-19 compared with fully vaccinated 65+ year-olds.

COVID-19 vaccines work. They continue to be very effective at preventing hospitalization and death from COVID-19. If you're not yet vaccinated or haven't gotten your booster dose, please sign up today! Current local clinic options can be found at www.pacificcountycovid19.com/get-vaccinated

Definitions: Cases are considered fully vaccinated two weeks after completing the COVID-19 vaccine series (two doses for Pfizer or Moderna or one dose of Johnson & Johnson). Cases are considered partially vaccinated if they have received one dose of a two-dose series or have completed the vaccine series less than two weeks prior to their infection. Cases who have not received any doses of vaccine are considered unvaccinated.

Clinics this week:

Ocean Beach Hospital & Medical Clinics (PFIZER ONLY) 1st, 2nd and 3rd doses Feb 1st (3-4pm)

Ilwaco Timberland Library Community Room 158 First Ave North Ilwaco WA (Not at the hospital) https://prepmod.doh.wa.gov//appointment/en/reg/2690177109

Ocean Beach Hospital & Medical Clinics (PFIZER ONLY) PEDIATRIC Feb 1st -second dose 21 days after (starts at 4pm) 158 First Ave N Ilwaco WA Ilwaco Timberland Library Community Room. https://prepmod.doh.wa.gov//appointment/en/reg/1072996601

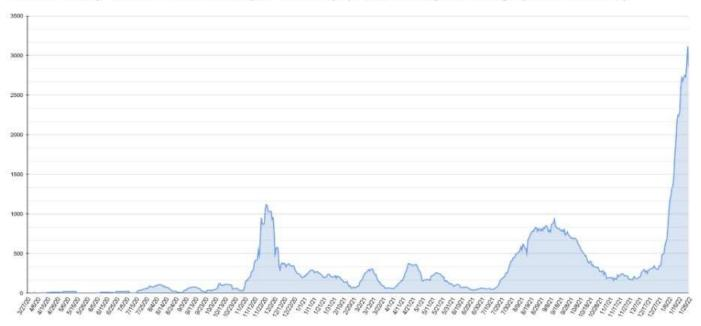
Peninsula Pharmacy
Tuesdays only - schedules posted monthly
www.covidvaccine360.com

Raymond Pharmacy
Please check our website for clinics after 01/01/2022
www.raymondcovidvaccine.com

Pacific County Weekly COVID 19 Case Data

Pacific County Case Data Summary	1/12/2022	1/19/2022	1/26/2022
Cases (Total)	2637	2953	3188
New cases this week	222	316	235
New cases over 14 days	369	538	551
Total Hospitalizations	134	137	143
New hospitalizations this week	6	3	6
Deaths (total)	42	42	43
Case rate per 100,000 population over 14 days	1700.5	2597	3114

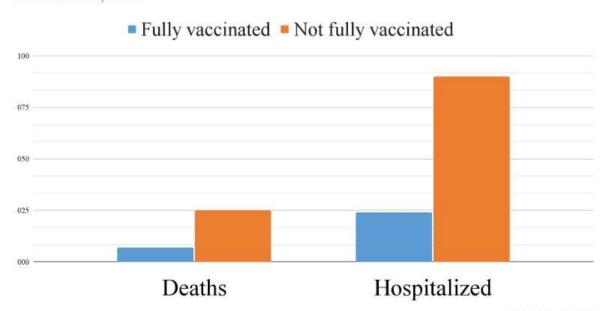
Pacific County COVID-19 Case Rate per 100,000 population over past 14 days (trend over time)



Updated 1/26/2022

Deaths & Hospitalizations due to COVID-19 in Pacific County

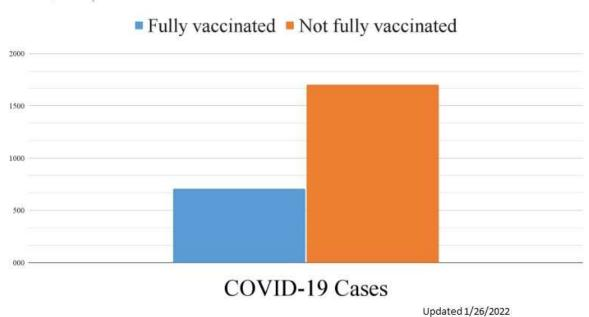
March 1, 2021- present



Updated 1/26/2022

COVID-19 Cases in Pacific County

March 1, 2021- present



Pacific County Vaccine Rates: Initiation & Fully Vaccinated

	1/12/22	1/19/22	1/26/22
Percent of total population initiating vaccine	61.3%	62%	62.4%
Percent of total population fully vaccinated	54.2%	54.6%	55%
Percent of population 12+ initiating vaccine	68.7%	69.3%	69.8%
Percent of population 12+ fully vaccinated	60.6%	61.1%	61.6%
Total doses given (includes boosters)	32,068	32,513	32,736

Pacific County COVID-19 Cases by Age Group

Age	1/5/2022	1/12/2022	1/19/2022	1/26/2022
0-9	185	215	255	278
10-19	348	391	475	531
20-29	276	306	339	379
30-39	375	405	469	502
40-49	336	364	396	425
50-59	304	331	362	380
60-69	271	294	315	333
70+	251	266	285	300
Incomplete data	68	65	57	60

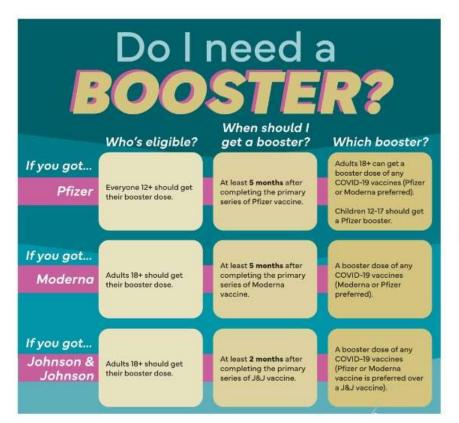
Updated 1/26/2022

Case Rate by Zip Code	1/12/2022	1/19/2022	1/26/2022
Bay Center (98527)	25	30	36
Chinook (98614)	36	43	43
Ilwaco (98624)	111	120	136
Long Beach (98631	301	329	366
Lebam (98554)	2	2	2
Naselle (98638)	143	166	195
Nahcotta (98637)	5	6	6
Menlo (98561)	5	5	5
Ocean Park (98640)	296	328	365
Oysterville (98641)	9	10	10
Seaview (98644)	63	74	82
Raymond (98577)	1072	1178	1252
South Bend (98586)	361	422	447
Tokeland (98590)	29	33	35
Grayland (98547)	40	47	49
Incomplete data	139	160	159

Pacific County Cases by Zip Code

- Confirmed case count is specific to each zip code.
- Represents permanent residence of Pacific County COVID-19 cases.
- Not a representation of where COVID-19 exposure or transmission occurred.

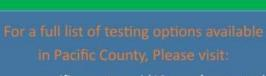
Updated 1/26/2022



Find appointments at:

www.pacificcountycovid19.com/ get-vaccinated





www.pacificcountycovid19.com/get-tested
Or call 360-875-9407



Para obtener una lista completa de las opciones de prueba disponibles en el condado de Pacific, visite:

> https://tinyurl.com/bdesxrtk o llamar 360-875-9407

Download printable copies at: http://www.pacificcountycovid19.com/if-you-have-covid-19.html





END STATUS REPORT