Local Snapshot

Pacific County Positive Cases: 3423
New Cases since January 26: 235
Pacific County Cases over 14 Days: 470
Pacific County Hospitalizations to Date: 147

New Hospitalizations this week: 4

Pacific County Deaths: 44

New Pacific County Deaths this week: 1

Case rate per 100k/14 days: 2264

The Pacific County Emergency Operations Center is Open Monday - Friday, 8:00am - 4:00pm Please give us a call with any COVID-19 related questions or concerns.

North County: (360) 875-9407 / South County: (360) 642-9407.

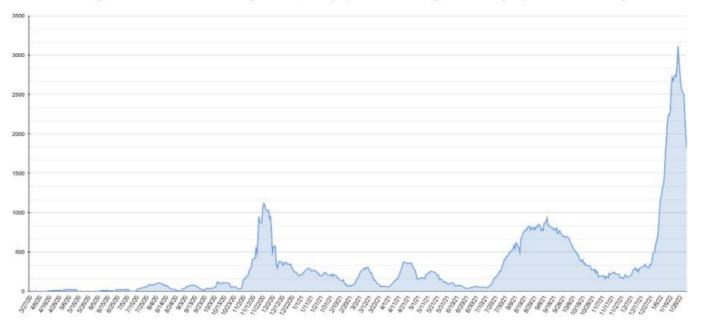
If you are experiencing a medical, or, other type of emergency, please contact 9-1-1 immediately. If no one is available to take your call during regular business hours please leave a message and someone will get back to you within 3 business days.

Pacific County Weekly COVID 19 Case Data

Pacific County Case Data Summary	1/19/2022	1/26/2022	2/2/2022
Cases (Total)	2953	3188	3423
New cases this week	316	235	235
New cases over 14 days	538	551	470
Total Hospitalizations	137	143	147
New hospitalizations this week	3	6	4
Deaths (total)	42	43	44
Case rate per 100,000 population over 14 days	2597	3114	2264

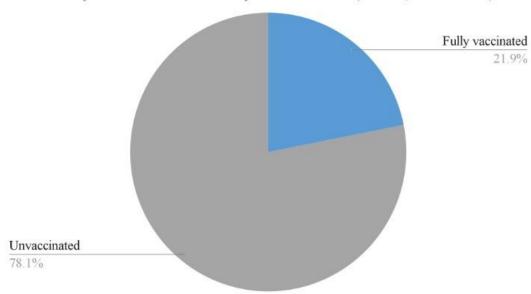
Updated 2/2/2022

Pacific County COVID-19 Case Rate per 100,000 population over past 14 days (trend over time)



Updated 2/2/2022

Pacific County Deaths due to COVID-19 by vaccination status (March 1, 2021- Present)

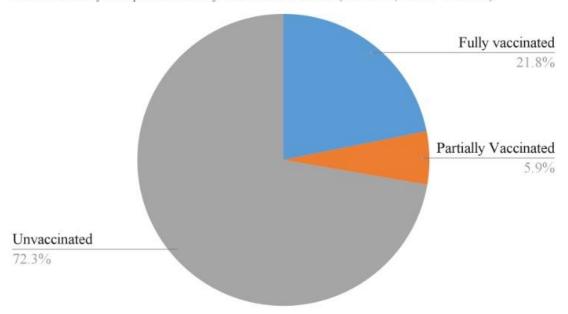


Fully vaccinated includes those who have received at least 2 doses of the Pfizer or Moderna vaccine or 1 dose of the Johnson & Johnson Vaccine
Unvaccinated includes those who have not received any dose of a COVID vaccine

To date, there have been zero deaths in individuals who are partially vaccinated

Updated 2/2/2022

Pacific County Hospitalization by vaccination status (March 1, 2021- Present)

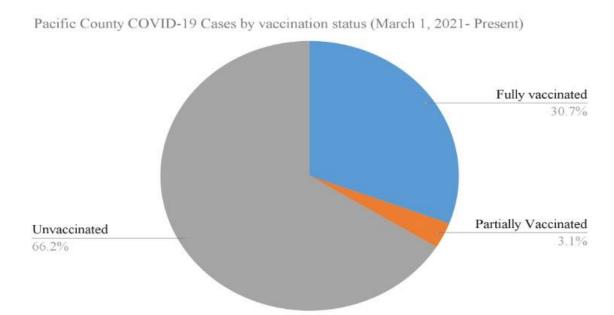


Fully vaccinated includes those who have received at least 2 doses of the Pfizer or Moderna vaccine or 1 dose of the Johnson & Johnson Vaccine

Partially vaccinated includes those who have received only one dose of Pfizer or Moderna

Unvaccinated includes those who have not received any dose of a COVID vaccine

Updated 2/2/2022



Fully vaccinated includes those who have received at least 2 doses of the Pfizer or Moderna vaccine or 1 dose of the Johnson & Johnson Vaccine
Partially vaccinated includes those who have received only one dose of Pfizer or Moderna.

Unvaccinated includes those who have not received any dose of a COVID vaccine

Updated 2/2/2022

Pacific County Vaccine Rates: Initiation & Fully Vaccinated	2/2/2022
Percent of total population initiating vaccine	63.7%
Percent of total population fully vaccinated	56%
Percent of the population 5+ initiating vaccine	66.6%
Percent of the population 5 + who are fully vaccinated	58.5%

Updated 2/2/2022

Pacific County COVID-19 Cases by Age Group

Age	1/12/2022	1/19/2022	1/26/2022	2/2/2022
0-9	215	255	278	297
10-19	391	475	531	581
20-29	306	339	379	395
30-39	405	469	502	535
40-49	364	396	425	454
50-59	331	362	380	411
60-69	294	315	333	352
70+	266	285	300	332
Incomplete data	65	57	60	66

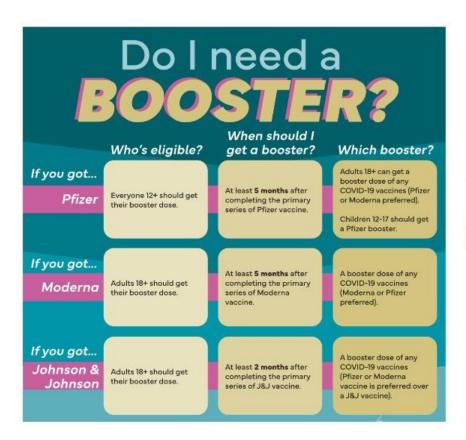
Updated 2/2/2022

Case Rate by Zip Code	1/19/2022	1/26/2022	2/2/2022
Bay Center (98527)	30	36	36
Chinook (98614)	43	43	49
Ilwaco (98624)	120	136	151
Long Beach (98631	329	366	399
Lebam (98554)	2	2	2
Naselle (98638)	166	195	212
Nahcotta (98637)	6	6	6
Menlo (98561)	5	5	6
Ocean Park (98640)	328	365	396
Oysterville (98641)	10	10	13
Seaview (98644)	74	82	87
Raymond (98577)	1178	1252	1342
South Bend (98586)	422	447	457
Tokeland (98590)	33	35	37
Grayland (98547)	47	49	52
ncomplete data	160	159	178

Pacific County Cases by Zip Code

- Confirmed case count is specific to each zip code.
- Represents permanent residence of Pacific County COVID-19 cases.
- Not a representation of where COVID-19 exposure or transmission occurred.

Updated 2/2/2022



Find appointments at:

www.pacificcountycovid19.com/get-vaccinated



For a full list of testing options available in Pacific County, Please visit: www.pacificcountycovid19.com/get-tested Or call 360-875-9407

Mondays & Wednesdays

Jan 31, Feb 2, Feb 7, and Feb 9

South County Building (7013 Sandridge Road)

Register: https://curative.com/sites/34594

Tuesdays & Thursdays

Feb 1, Feb 3, Feb 8, and Feb 10

South Bend Fire Station Parking Lot (221 Willapa Ave)

Register: https://curative.com/sites/34595

At home kits for distribution to the public (at libraries, clinics, health dept). Coming soon!

Download printable copies at: http://www.pacificcountycovid19.com/if-you-have-covid-19.html





END STATUS REPORT