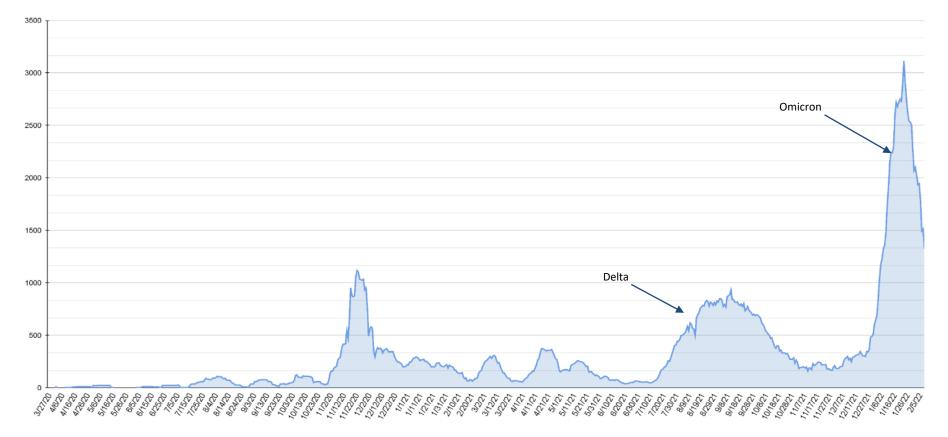


Pacific County COVID-19 Update February 9, 2022

Pacific County Weekly COVID 19 Case Data

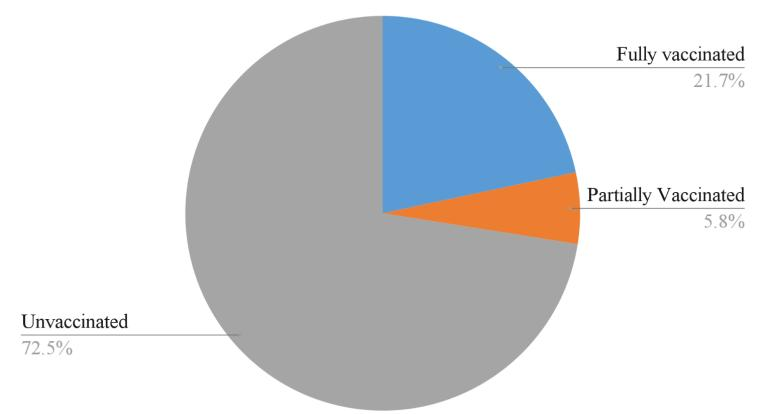
Pacific County Case Data Summary	1/26/2022	2/2/2022	2/9/2022
Cases (Total)	3188	3423	3570
New cases this week	235	235	147
New cases over 14 days	551	470	382
Total Hospitalizations	143	147	152
New hospitalizations this week	6	4	5
Deaths (total)	43	44	48
Case rate per 100,000 population over 14 days	3114	2264	1497

Pacific County COVID-19 Case Rate per 100,000 population over past 14 days (trend over time)



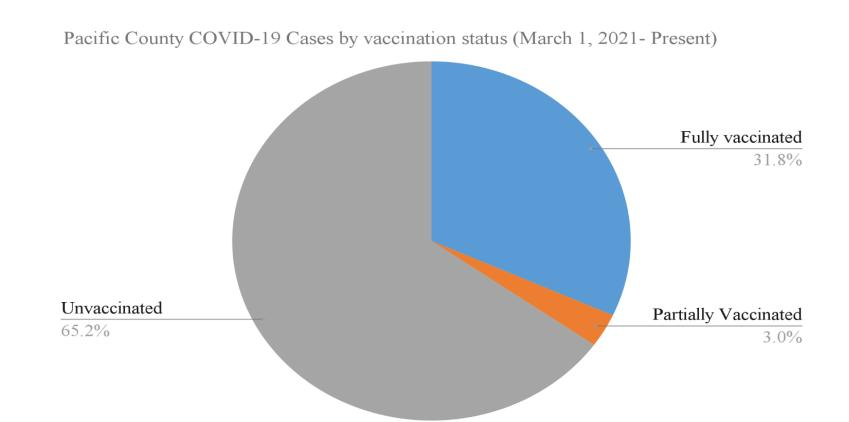
Updated 2/9/2022

Pacific County Hospitalization due to COVID-19 by vaccination status (March 1, 2021- Present)



Fully vaccinated includes those who have received at least 2 doses of the Pfizer or Moderna vaccine or 1 dose of the Johnson & Johnson Vaccine Partially vaccinated includes those who have received only one dose of Pfizer or Moderna Unvaccinated includes those who have not received any dose of a COVID vaccine

Updated 2/9/2022



Fully vaccinated includes those who have received at least 2 doses of the Pfizer or Moderna vaccine or 1 dose of the Johnson & Johnson VaccinePartially vaccinated includes those who have received only one dose of Pfizer or Moderna.Unvaccinated includes those who have not received any dose of a COVID vaccineUpdated 2/9/2022

COVID-19 Cases, Hospitalizations, and Deaths by Vaccination Status Washington State Department of Health February 02, 2022

https://www.doh.wa.gov/Portals/1/Documents/1600/coronavirus/data-tables/421-010-CasesInNotFullyVaccinated.pdf

Pacific County Vaccine Rates: Initiation & Fully Vaccinated	2/9/2022
Percent of total population initiating vaccine	64.8%
Percent of total population fully vaccinated	57.1%
Percent of population 16+ initiating vaccine	73.0%
Percent of population 16+ fully vaccinated	64.7%
Percent of the population 5+ initiating vaccine	67.6%
Percent of the population 5 + who are fully vaccinated	59.6%
Number of people who've received an additional dose (third dose or booster)	5814

Vaccination Status by Census Tract*

Population	# Vaccinated	%	Areas	
2685	2594	97%	Oysterville (801), North Ocean Park/Surfside (801)	
3202	1448	45%	South OP (701), Klipsan (702)	
1390	535	38%	% Long Beach	
2593	2285	88%	% Seaview and Pioneer (501), Ilwaco (502)	
9870	6862	70%		
4062	1669	41%	6 Chinook, Naselle, Grays River	
4062	1669	41%		
3644	1762	48%	6 South Bend	
4264	1877	44%	Raymond	
7908	3639	46%		
	2685 3202 1390 2593 9870 4062 4062 3644 4264	2685 2594 3202 1448 1390 535 2593 2285 9870 6862 4062 1669 3644 1762 4264 1877	2685 2594 97% 3202 1448 45% 1390 535 38% 2593 2285 88% 9870 6862 70% 4062 1669 41% 3644 1762 48% 4264 1877 44%	

*Based on address that the individual used to sign up for their vaccine. Does not include people who were vaccinated out of state

Case Rate by Zip Code	2/9/2022
Bay Center (98527)	37
Chinook (98614)	49
Ilwaco (98624)	157
Long Beach (98631	414
Lebam (98554)	2
Naselle (98638)	217
Nahcotta (98637)	6
Menlo (98561)	6
Ocean Park (98640)	414
Oysterville (98641)	13
Seaview (98644)	89
Raymond (98577)	1381
South Bend (98586)	468
Tokeland (98590)	38
Grayland (98547)	55
Incomplete data	173

Pacific County Cases by Zip Code

- Confirmed case count is specific to each zip code.
- Represents permanent residence of Pacific County COVID-19 cases.
- Not a representation of where COVID-19 exposure or transmission occurred.

Pacific County COVID-19 Cases by Age Group

Age	1/19/2022	1/26/2022	2/2/2022	2/9/2022
0-9	255	278	297	302
10-19	475	531	581	596
20-29	339	379	395	405
30-39	469	502	535	551
40-49	396	425	454	459
50-59	362	380	411	419
60-69	315	333	352	376
70+	285	300	332	344
Incomplete data	57	60	66	118

Updated 2/9/2022

Download printable copies at: http://www.pacificcountycovid19.com/if-you-have-covid-19.html



What to do if you are exposed to COVID:



Avoid travel

Avoid being around people who are high risk



What to do if you test positive:

For non-tested: If you are symptomatic or have to COVID and unable to get a test, please assume you are positive an follow the advice below.

Isolate at home, away from others.

- Isolate at least 5 days OR 24 hours after symptoms improve and no fever without fever reducing medicine WHICHEVER IS LONGER
- Day 1 of your isolation period begins the first full day after symptoms start
- Continue to wear a guality mask while around others until day 10

Reach out to your close contacts and let them know they've been exposed and they should quarantine.

- Ouarantine for a minimum of 5 days from the last date of exposure.
- If no symptoms by day 5, guarantine can end but continue to wear a face covering and monitor for symptoms until day 10.
- . If symptoms develop, get tested. If unable to test, assume you are positive & isolate.
- Close contacts include anyone you were around who is not fully vaccinated for more than 15 minutes while you were infectious (2 days prior to when symptoms started)

Wear a mask while inside and ask others in your home to do the same (preferably a KN95, KF-94, or a 3-ply surgical mask, if possible)

Ventilate your space as much as you can.

- If your home has an HVAC system, make sure it has a fresh filter. Consider using a HEPA air purifier if you don't have HVAC.
- · Open the windows and doors whenever possible and safe to do so.
- Use fans to move virus particles from inside your home to outside.

Stay hydrated, use OTC medications such as acetaminophen to manage symptoms. Seek medical care if you display the following symptoms:

- Trouble breathing.
- Persistent pain or pressure in the chest.
- Confusion, inability to wake or stay awake.
- Pale, gray, or blue-colored skin, lips, or nail beds (or an abnormally low reading on a pulse oximeter, if you have one.)

*This list is not all possible symptoms. Call your medical provider if you have any other severe or concerning symptoms.

More information at: www.pacificcountycovid19.com